Management	Journal of System Management (JSM)	Online ISSN: 2538-1571 Print ISSN: 2322-2301
	6(4), Winter 2020, pp. 1-25	Research Paper

A New Credit Risk System Using Hybrid ELECTRE TRI and NSGA-II Methods

Amir Modjtahedi¹

Amir Daneshvar²

Abstract ELECTRE TRI is the most applicable and developed outranking based classification method in the field of MCDA. By including a large number of parameters, it provides a huge amount of information on criteria which enriches decision making process, although calculation of these large number of parameters is very time consuming and difficult task. To tackle this problem, this paper proposes a new method called NSGA-ELECTRE, by which the NSGA-II algorithm learns ELECTRE TRI and elicits its parameters through an evolutionary process. The proposed method contributes to the literature by utilizing a pair of conflicting objective functions including Type I errors and Type II errors instead of using a single criterion named "classification accuracy" which used frequently in the related works. The proposed bi-objective method is applied to six known credit risk datasets. The NRGA model is used as a benchmark for validation. Computational results indicate outstanding performance of the NSGA-ELECTRE method.

Keywords ELECTRE TRI, NSGA-II, Credit risk, NRGA

Received: 16/08/2020 Accepted: 10/02/2021

^{1.} Business School, College of Business, Law and Social Sciences, University of Derby, Derby, UK, Corresponding Author, Email: a.modjtahedi@derby.ac.uk

² Department of Industrial Management, Electronic Branch, Islamic Azad University, Tehran, Iran

Amir Modjtahedi

A NEW CREDIT RISK SYSTEM USING HYBRID ELECTRE TRI AND NSGA-II METHODS

Introduction

Credit industry has developed rapidly in recent years. Due to high competition in this industry, great number of persons can have access to credit cards without considering their credit conditions on behalf of the bank (Chuang et al., 2009). Reducing the risks of incorrect credit decisions is saving the time, cost and improvement of credit decisions are among the advantages of using credit scoring (Marquez et al., 2012). Traditionally, the banks and credit institutes have used techniques such as discriminate analysis, probity and logic analysis, logistic analysis for credit scoring. Altman (1998) reviewed these techniques widely. Some studies have used machine learning methods (Zekic-Susac et al., 2004; Zhang et al., 2008b). MCDA have come successful in solving problems such as credit scoring, predicting bankruptcy, portfolio management, venture capital investment and country risks (Zopounidis, 2013). A rating of companies that includes financial ratios related to credit risk and the probability of bankruptcy is given in the MCDM/A literature(Yurdakul & İç, 2004; Li & Sun, 2010; Doumpos & Zopounidis, 2011; Li et al., 2011; Angilella & Mazzù, 2015; Doumpos et al., 2017). Also, there is comparative and statistical analysis and data-based methods in the credit / bankruptcy risk literature (Doumpos & Zopounidis, 2007; Tsolas, 2015; Mousavi & Ouenniche, 2018; García et al., 2019; Hosaka, 2019; Mahdi et al., 2019; Mai et al., 2019). In addition, several methods are used to evaluate investment strategies for portfolio selection problems, examples include funds selection (Garcia-Bernabeu et al., 2016; Ferreira et al., 2018), and venture capital investments (Aouni et al., 2013). Moreover, financial indicators are used in a multi-criteria context also for assessments and creating corporate performance rankings (Deng et al., 2000; García et al., 2010; İç, 2014; Rezaie et al., 2014). Doumpos and Figueira (2019) recently published a sorting analysis of credit ratings for companies based on ELECTRE TRI-nC, an

Amir Modjtahedi

A NEW CREDIT RISK SYSTEM USING HYBRID ELECTRE TRI AND NSGA-II METHODS

outranking method. Dincer et al. (2016) considered a hybrid Fuzzy-TOPSIS-AHP approach to assess industry alternatives for portfolio investments from the Borsa Istanbul Stock Exchange 100 Index (BIST 100) in Turkey. ELECTRE family are most developed MCDA models which may use for credit scoring problem. Dompous et Al. (2009) used metaheuristic algorithms of Differential Evolution(DE) to obtain the parameters of ELECTETRI TRI decision making model and implemented their model for several artificial datasets. In the early stages of ELECTRE-based credit scoring, decision makers (DMs) must define their preferential information about criteria as problem parameters. Because of the large amount of parameters, their confusing interpretation in problem context and the imprecise nature of data, obtaining all these parameters simultaneously, especially in large scale problems is very complex and time-consuming. Thus, this paper proposes a method to infer all ELECTRE TRI parameters through a procedure using the assignment examples i.e, previously classified inventory items made by DMs. We use a hybrid NSGA II algorithm which utilizes assignment examples as training data to induce parameters of ELECTRE TRI. Then induced classifier is used to assign unknown data. The target is to find the set of the parameters that minimize Type I errors and Type II errors on each credit risk dataset.

Literature Review

Mousseau et al. (2008) developed a simple method based on nonlinear programing to infer weight parameter. Ngo and Mousseau(2002) tried to propose a mathematical model for inferring class boundary parameters. To complete their previous study, Dias (2010) tried to infer the veto parameter based on preference disaggregation and using the linear programing method. Cailloux et al. (2012) proposed a model based on mixed linear programming to infer class parameters i.e., criteria weights, and a veto threshold. Zheng et

Amir Modjtahedi

A NEW CREDIT RISK SYSTEM USING HYBRID ELECTRE TRI AND NSGA-II METHODS

al. (2014) proposed a Mixed Integer Linear Programming (MILP) model to infer weight, indifference, and preference based on the ELECTRE TRI technique. Kadziński et al. (2015) developed a mathematical model to infer weight and cutoff (λ) parameters in an urban planning study. Minnetti and Leone (2014) proposed a two-stage procedure for estimation of parameters of the ELECTRE TRI decision-making profiles based on a linear programming problem. Goletsis et al.(2004) proposed a model to disaggregate weight, indifference, and preference parameters of a model based on outranking relations extracted from assignment examples with medical data and symptoms. They conducted data mining operations using the Genetic Algorithm (GA). As Preference disaggregation for MCDA methods is so hard to solve with exact methods metaheuristic algorithms are being used in several studies (Goletsis, 2004; Belacel, 2007; Al-obeidat et al., 2010, 2011; Dompous et al., 2009) which all considered the problem as single objective. In summary, inference, preference disaggregation, and preference learning are techniques that are being used to capture the preferences of experts or DMs in different methods, such as ELECTRE (Mousseau & Slowinski, 1998; Mousseau et al., 2001; Dias & Mousseau, 2006), PROMETHEE (Kadziński & Ciomek, 2016; Lolli et al., 2019), additive models (Jacquet-Lagreze, 1995; Corner & Buchanan, 1997; Aggarwal, 2015; Kadziński et al., 2015), Integral de Choquet (Aggarwal & Fallah Tehrani, 2019), and multi-objective optimization (Duro et al., 2014) using different single objective exact and approximate optimisation methods. Clearly, studies involving multiobjective optimisation approaches is still scare in the literature. Table 1 presents the existing research gap and a summary of previous studies on preference disaggregation with decision making models that are based on outranking relations.

Amir Modjtahedi

A NEW CREDIT RISK SYSTEM USING HYBRID ELECTRE TRI AND NSGA-II METHODS

Table 1.

Research	Gap i	n the	Research	Background
----------	-------	-------	----------	------------

Papers		Infe	erable	Para	meter	s		Single/Multi Objective	Application	Model / Technique
	Year	Profiles	w	р	q	v	λ	J	Credit Risk	
										on meta- algorithms
This paper	2021	Yes	Yes	Yes	Yes	Yes	Yes	Multi objective	Yes	NSGA
[Durot et al.]	2014	-	Yes	Yes	Yes	Yes	-	Multi objective	-	MOEA
[Al-obeidat et al.]	2011	Yes	Yes	Yes	Yes	-	-	Single Objective	Yes	PSO
[Al-obeidat et al.]	2010	Yes	Yes	Yes	Yes	-	-	Single Objective	-	DE
[Belacel et al.]	2007	Yes	Yes	Yes	Yes	-	-	Single Objective	-	VNS
[Dompous et al.]	2009	Yes	Yes	Yes	Yes	Yes	Yes	Single Objective	-	DE
[Goletsis et al].	2004	-	Yes	Yes	Yes	-	-	Single Objective	-	GA
-										on classic ical models
[De Leon] et al	2014	Yes	Yes	Yes	Yes	Yes	Yes	Single Objective	Yes	LP
[Kadinzki et al]	2014	-	Yes	-	-	-	Yes	Single Objective	Yes	MILP
[Zheng et al]	2014	-	Yes	Yes	Yes	-	-	Single Objective	Yes	MILP
[Cailoux et al]	2012	Yes	-	-	-	Yes	-	Single Objective	Yes	LP
[Dias et al]	2004	-	-	-	-	Yes	-	Single Objective	Yes	LP
[Zheng et al]	2001	Yes	-	-	-	-	-	Single Objective	Yes	MP
[Mousseau et al]	2001	-	Yes	-	-	-		Single Objective	Yes	LP
[Mousseau et al]	1998	Yes	Yes	Yes	Yes	-	Yes	Single Objective	Yes	LP

In order to cover the research gap, this paper developed a hybrid NSGA-ELECTRE model for credit risk classification problem. One outstanding

6	Journal of System Management (JSM) 6(4), Winter 2020, pp. 1-25	Amir Modjtahedi
A NE	W CREDIT RISK SYSTEM USING HYBRID ELECTRE TRI AND	NSGA-II METHODS

advantage of the proposed method in classification of the credit risk is the utilization of ELECTRE TRI method as an outranking approach which considers both qualitative and quantitative criteria in taking decision makers' preferences. In addition, on the contrary of standard data mining models which classify items nominally, the proposed method using ELECTRE TRI has the capability of classification of inventory items in an ordinal way. Figure 1 shows the Flowchart of the proposed classification model.

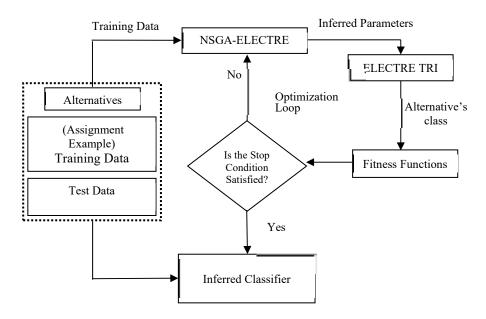


Figure 1. Flowchart of the Proposed Method

Amir Modjtahedi

A NEW CREDIT RISK SYSTEM USING HYBRID ELECTRE TRI AND NSGA-II METHODS

Research Methodology

Different versions of the ELECTRE techniques, which belong to the family of multiple criteria decision making family, have been introduced so far. One of the techniques used for classification of alternatives is the ELECTRE TRI technique that was for the first time introduced by Roy. In this method, alternatives are assigned by DMs to predefined profiles. Classification is achieved by comparing each alternative to profiles representing the boundaries of classes. ELECTRE TRI method, assigns a limited set of alternatives A_i (i=1, 2, ..., m) based on n criterion g_i (j = 1,2,..., n), to predefined categories C_h (h=1, 2, ..., p) which are bounded by lower and upper limit profiles b_h (h=0, 1, 2, ..., p). In this method, the assignment of alternatives to categories results from their comparison with reference profiles (b_h) that define the limits of the categories (C_h). The implementation of ELECTRE TRI comprises two phases. In the first Phase, Alternatives are firstly compared to the reference profiles (and vice versa) to develop outranking relations (Miracle et al., 2019). The meaning of the outranking relation S, between the alternative A_i and the profile b_h (A_i S b_h) is that A_i is at least as good as b_h. The validation of the outranking relation "A_i S b_h" is based on the concordance and discordance principles. The concordance principle consists in the existence verification of a sufficient majority of criteria in favor of the assertion "Ai S bh", whereas the opposition of the minority of criteria is not enough to preclude it (discordance principle) (Cailoux et al., 2012). In the second phase, outranking relations are employed to assign every alternative to a specific category. In ELECTRE TRI the assignment of an alternative to a specific category does not influence the category, to which another alternative should be assigned. If an alternative Ai outranks lower limit of given category b_h-1 i.e. (A_i S b_h-1) and simultaneously does not outrank upper limit of the category b_h i.e. ~ (A_i S b_h),

8	Journal of System Management (JSM) 6(4), Winter 2020, pp. 1-25	Amir Modjtahedi
A NEV	V CREDIT RISK SYSTEM USING HYBRID ELECTRE TRI AND	NSGA-II METHODS

the considered alternative A_i is assigned to the considered category (C_h). For every couple of alternative Ai and the reference profile b_h the computation of the credibility index σ is required by ELECTRE TRI to validate the outranking relation $A_i \ S \ b_h$ ($b_h \ S \ A_i$ respectively). For this purpose, the following preference parameters are to be introduced:

- Criteria weighting vector $W = (w_1, \dots, w_n)$ with $w_1 + \dots + w_n = 1$ and $\dots w_{i0}$
- Profile values including b_1 and b_2 , with $g_1(b_2)g_1(b_1)$
- Indifference threshold values (q_i) with $(q_1, \dots, q_i) = 0$
- Preference threshold values (p_i) with $(p_1,...,p_i)q_i$
- Veto threshold values (v_i) with $(v_1,...,v_i)p_i$
- Shear surface (fuzzy comparison) value $\lambda \in [0.5, 1]$

The q and p parameters denote the indifference and preference threshold limits and crease the internal preference information of each criterion. These values reflect the precision of alternative assessment per criterion. In addition, q_i is the largest difference of b_h from an alternative in the j-th criterion [($g_i(A)$ $g_i(b_h)$], and pi shows the minimum difference of b_h from an alternative in the j-th criterion, which reflects the level of satisfaction with alternative A and profile b_h for the g_i criterion. There are two situations for assessing and acknowledging the outranking relation (S) in this condition: consistency and inconsistency situations. If the outranking relation is true the values of most criteria are in the desired utility range in the consistency situation, but in the inconsistency situation the values exceed the range. Figure 2 shows ordered classes and reference profiles under every criterion j.

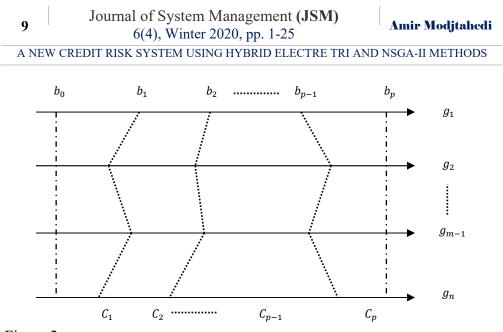


Figure 2. Ordered Classes and Reference Profiles under Every Criterion j

Two other parameters are also involved in establishing of outranking relations W_i (which stands for the weight of the criteria) and V_i (which is the veto threshold or the threshold of rejecting characteristics involved in the formation of outranking relations). V_i is the minimum difference between $g_{i(bh)}$ and $g_{i(a)}$ and rejects the a_{Sbh} relation. Therefore, if the distance between the b_h profile and A in the i_{th} criterion exceeds V_i , then the aforementioned criterion vetoes the above relation.

In the ELECTRE TRI classification method, the above parameters form the model input along with the alternatives. The output of this model includes alternatives classified based on the predefined profiles. Figure 3 depicts the input and output of the ELECTRE TRI technique. Since the process of calculating the above parameters is complicated and time-consuming, after obtaining the assignment examples from the DMs, which form the classified examples of alternatives in the A, B, and C classes, this problem is changed

10

Amir Modjtahedi

A NEW CREDIT RISK SYSTEM USING HYBRID ELECTRE TRI AND NSGA-II METHODS

into a learning model to be able to infer the problem parameters. Figure 1 presents the research, conceptual model. As seen, the input to this model is training data, which is the previously tested experience of DMs with inventory classification. In other words, to overcome the challenge of the inventory classification problem, which is classification of big data, it is necessary to use a random sample of items classified by experts to allow for inferring parameters. This sample is referred to as the assignment example. In the next stage, throughout the process of the research proposed model, which is called NSGA-ELECTRE, the basic parameters of ELECTRE TRI are inferred from assignment examples. The model's fitness function shows the number of accurately classified inventories based on the technique used in the ELECTRE TRI method compared with actual classifications of assignment examples. The stop condition is completion of iterations defined in the algorithm parameters. In the end, the ELECTRE TRI model and parameters inferred as the learning process output are used for classification of test data. In the following, the ELECTRE TRI classification technique is introduced briefly. Moreover, to solve the credit risk classification problem, a model based on the NSGA-II is proposed. In this research, to optimize the ELECTRE TRI model's parameters the extended PSO algorithm is developed. In this research, we optimize parameters by combining a multi-criteria decision making technique based on outranking relations using the evolutionary NSGA-II. Parameters of the NSGA-II model are determined as follows.

- Maximum number of iterations: considered to be 200.
- Population size: considered to be 50.
- Selection: The Roulette Wheel Strategy is used for selecting the parents.
- Crossover Operator: This study uses the single-point crossover operator. In addition, the crossover probability, i.e. a ratio of parents on which the crossover operator acts, is considered to be 1.

11	Journal of System Management (JSM) 6(4), Winter 2020, pp. 1-25	Amir Modjtahedi
A NEV	W CREDIT RISK SYSTEM USING HYBRID ELECTRE TRI AND	NSGA-II METHODS

- Mutation Operator: The uniform mutation operator is used to develop the given algorithm. This operator first acts on all parameters, and then randomly on some parameters. The mutation probability takes the probability of change in each gene, which is considered to be equal to 0.1. The mutation rate, which reflects a ratio of parents on which the mutation operator acts, is considered to be equal to 0.8.
- Fitness Function: In this study, both Type I errors and Type II errors are used as classification performance evaluation criteria.

 f_1 : Min $FP_{rate}(w_j, r_k, q_j, p_j, v_j, \lambda)$

 f_2 : Min $FN_{rate}(w_j, r_k, q_j, p_j, v_j, \lambda)$

In addition, the general form of the optimization problem is written as follows for credit classification with binary classes.

Max $CA(w_i, b_i, q_i, p_i, v_i, \lambda)$ $St:: \sum w_i = 1$ $b_{i+1} \ge b_i$ $v_i \ge p_i \ge q_i \ge 0$ $05 < \lambda < 1;$ i = 1, ..., nTo handle poor chromosome from constraints of Equation 2

To handle poor chromosomes, penalty strategy is employed and violation from constrains of Equation 3.6 is determined by Equation 3.7:

$$R_{j} = Max(q_{j} - p_{j}, 0)$$

$$\overline{R} = \frac{1}{m} \sum \left(\frac{R_{j}}{u_{j} - l_{j}}\right)$$

$$S_{j} = Max(v_{j} - p_{j}, 0)$$

$$\overline{S} = \frac{1}{m} \sum \left(\frac{S_{j}}{u_{j} - l_{j}}\right)$$

12	Journal of System Management (JSM) 6(4), Winter 2020, pp. 1-25	Amir Modjtahedi
A NEV	V CREDIT RISK SYSTEM USING HYBRID ELECTRE TRI AND	NSGA-II METHODS

Where, u_j and l_j are up and low bounds of each criterion and m is the total number of criteria. The penalty values for both objective functions are determined through cumulative function (Equation 3.8).

$$(x) = \begin{cases} f(x) & x \in \text{feasible region} \\ f(x) + \frac{1}{2}(\overline{R} + \overline{S}) & x \notin \text{feasible region} \end{cases}$$

chromosome representation and generation of initial population:

Regarding the variables of decision which are parameters of ELCETERTRI consider the structure of chromosomes as:

Solution = $(w_1, ..., w_m, r_1, r_2 ..., r_{b-1}, q_1, ..., q_{m_2}, p_1, ..., p_m, v_1, ..., v_m, \lambda)$ In all metaheuristic algorithms, it is very important that the initial population cover the solution space adequately. To produce the initial population, the range of weight vector (W) is considered (1,n). for weight of each of the criterion, a value with the uniform distribution probability is produced. Then, to ensure that the sum of weights is 1, they are normalized. For p, q and v parameters, the search space is limited between the minimum and maximum of each alternative in each criterion and random values are produced with uniform probability distribution. The profiles are also determined in maximum and minimum range of alternatives values in each criterion and sort them from small to big. To produce λ parameter this process is done in [0.5,1] through producing random numbers from uniform distribution. The whole procedure explaining the classification stages for NSGA-ELECTRE model is shown in figure 3. After production population initialization, optimization is done in consecutive iterations. After implementing the stages of optimization, the optimized parameters and test data are delivered to ELCETERE TRI for classification.

Amir Modjtahedi

A NEW CREDIT RISK SYSTEM USING HYBRID ELECTRE TRI AND NSGA-II METHODS

Step1: Read Data

13

Step2: Define Initial Parameters of GA ; /*N: population size,

MG: maximum generation, Nc: Number of Crossover Operation Nm: Number of Mutation Operation*/

Step3: Divide Data into 5 Folds

For each Fold Do

Put current fold in test's group and put another folds in train group

Step4: Generate P_0 ; /* Initial population */

t=0;

Do Non-Dominate Sorting for each solution

Calculate Crowding Distance for each solution

Step5: GA Loop

While not Termination Criterion (P_t) Do

Evaluate(P_t);

Step 5-1: Select Parents by Binary Tournament Selection and Save Parents in G^{1}_{t}

Step5-2: Do Crossover

For j=1 to Nc Do

Crossover $G_t^1(j)$ and $G_t^1(j+1)$ by Single_Point Strategy

End For

Save offspring in P't

Evaluate(P'_t)

Step 5-3 : Select α %*Nm numbers of Pt by Random , save in M¹t

Step 5-4 : Do Mutation on M^1_t by Uniform Strategy Type 1, Save offspring in P''_t

Step 5-5 : Select $(1 - \alpha)$ %*Nm numbers of Pt by Random, save in M²t

14	Journal of System Management (JSM) 6(4), Winter 2020, pp. 1-25	Amir Modjtahedi
A NEV	W CREDIT RISK SYSTEM USING HYBRID ELECTRE TRI AND	NSGA-II METHODS

Step 5-6 : Do Mutation on M^2_t by Uniform Strategy Type 2, Save offspring in P'''_t Step 5-7: integrate population (Pt) and offspring (P't, P''t, P'''t) Step 5-8: Do Non-Dominate Sorting for each solution Step 5-9:Calculate Crowding Distance for each solution Step 5-10: Sort individuals based on their Crowding Distance and Rank respectively and Choose first N individuals (Pt+1) Step 5-11: Do Non-Dominate Sorting for each solution Step 5-12:Calculate Crowding Distance for each solution t = t + 1; End While Step 6: save final Pareto End For Step 7: Output

Figure 3. Pseudo Code_NSGA

Findings

NSGA ELECTRE is applied to each dataset through the K-fold method. Since there is not a global measure for estimation of the algorithm performance, the mean of the 5-fold measures is used for estimation of the algorithm performance. The following six real datasets were used in credit classification in the proposed method: credit data of Australia, Germany, Japan, Iran, Poland, and the USA; Poland's dataset included recorded two-year data and the US dataset corresponded a shortened database used by the San Diego University, Californian, and Fair Isaac Corporation (Marquez et al., 2012). Table 4.12 presents a summary of the main properties of these datasets.

15	Journal of System Management (JSM) 6(4), Winter 2020, pp. 1-25	Amir Modjtahedi
A NEV	W CREDIT RISK SYSTEM USING HYBRID ELECTRE TRI AN	D NSGA-II METHODS

Table 2.

	Dataset	# alternatives	# measures	# defaults	# non-defaults
Dataset 1	Australia	690	14	307	383
Dataset 2	Germany	1000	24	700	300
Dataset 3	Japan	690	15	296	357
Dataset 4	Iran	1000	27	950	50
Dataset 5	Poland	240	30	128	112
Dataset 6	USA	2435	38	1836	599

Properties of Datasets Used in the Second Method

Performance evaluation measures of the multi-objective metaheuristic algorithms obtained from five runs of NSGA-ELECTRE in each dataset, are separately presented in this table. It is worth noting that, for the MID criterion, the value of the first front in each run is recorded.

Convergence with Pareto-optimal solutions and creation of density and diversity among obtained solutions are two major goals of every multi-objective evolutionary algorithm. However, since these two objectives are contradictory, there is no absolute criterion capable of making decision about the performance of algorithms by itself. If such criterion was accessible, we could claim the superiority of an algorithm over the other ones. Since no benchmark was found from literature review to compare with the proposed method (NSGA ELECTRE), the NRGA was once implemented and then NSGA ELECTRE and NRGA ELECTRE algorithms are compared in terms of the following criteria to validate the results:

• Number of Solutions (NOS)

The algorithm capable of providing more non-dominated solutions in Pareto-archive is more efficient in presenting the real Pareto-optimal level and providing decision-makers with more number of options.

• Mean Ideal Distance (MID)

Amir Modjtahedi

A NEW CREDIT RISK SYSTEM USING HYBRID ELECTRE TRI AND NSGA-II METHODS

It is used to measure the approximation to real Pareto-optimal level

- Coverage Set
- The coverage set criterion C (A, B) computes the ratio of solutions in Set B that are poorly dominated by some solutions in Set A
- Spacing

16

- This criterion, which is among the density measurement criterion, computes the approximate distance of consecutive solutions
- Maximum Spread
- It measures the length of the space diagonal created by final non-dominated solutions in the objective space
- $\bullet \ CPU \ Time$

This measure shows the time required by an algorithm to obtain relative Pareto. The more this measure is smaller, the more it is useful.

The coverage function for Pareto values obtained from NSGA-ELECTRE and NRGA-ELECTRE, applied to all datasets. The Pareto fronts obtained from applying these two algorithms to the second dataset in are presented in figure 4. According to this diagram, it seems that the selected Pareto front of NSGA-ELECTRE covers the selected Pareto front of NRGA-ELECTRE.

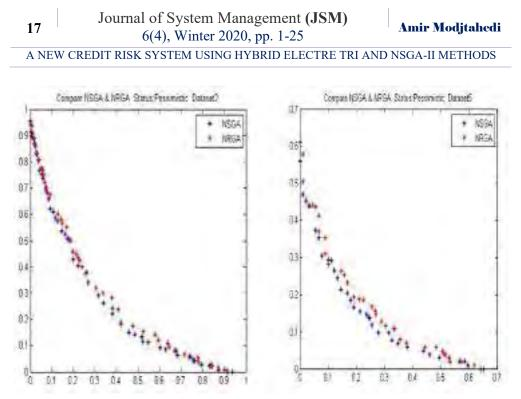


Figure 4.

Comparison of Pareto Fronts of These Two Algorithms in the Second and Fifth Datasets

Table 3 shows the mean value of results from running of these two algorithms. The mean of each row was computed and presented along with the coverage values.

A NEW CREDIT RISK SYSTEM USING HYBRID ELECTRE TRI AND NSGA-II METHODS

Table 3.

Comparison of	of These T	wo Algorithm
---------------	------------	--------------

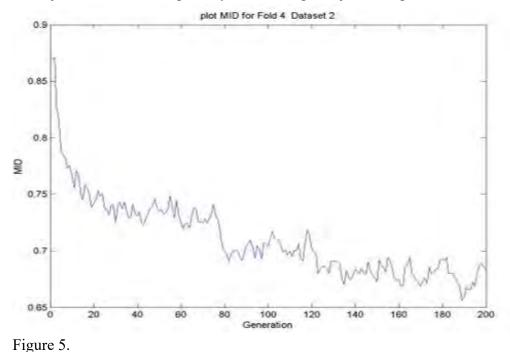
Defeed	NSGA-ELECTRE							
Dataset	MID	Spacing	Spread	NOS	CPU Time	Coverage		
1	0.44401	0.014331	1.127975	34.4	2775.323	0.6429		
2	0.681321	0.016238	1.352823	46.4	4087.615	0.6727		
3	0.451829	0.014137	1.167253	29.8	2692.961	0.3171		
4	0.549709	0.019405	1.239658	39.8	4195.103	0.7059		
5	0.419614	0.012058	0.910219	42.8	1225.373	0.8936		
6	0.553006	0.013145	1.302425	41	10370.74	0.6604		
Average	0.516582	0.014886	1.183392	39.03	4224.52	0.6487		

NRGA-ELECTRE					
ID	Spacing	Spread	NOS	CPU Time	Coverage
430213	0.014189	1.123947	25.4	2858.404	0.3889
66114	0.018488	1.342205	24.6	4123.55	0.1404
449783	0.013345	1.188715	35.6	2737.051	0.5686
590591	0.015984	1.257927	21.6	4264.179	0.1698
450035	0.01261	0.969751	33.4	1215.129	0.1373
565758	0.013778	1.302161	33.2	10439.65	0.0794
524587	0.014732	1.197451	28.9	4272.994	0.2474
	430213 56114 449783 590591 450035 565758	A30213 0.014189 66114 0.018488 649783 0.013345 690591 0.015984 450035 0.01261 665758 0.013778	A30213 0.014189 1.123947 66114 0.018488 1.342205 649783 0.013345 1.188715 690591 0.015984 1.257927 450035 0.01261 0.969751 655758 0.013778 1.302161	A30213 0.014189 1.123947 25.4 66114 0.018488 1.342205 24.6 649783 0.013345 1.188715 35.6 690591 0.015984 1.257927 21.6 450035 0.01261 0.969751 33.4 565758 0.013778 1.302161 33.2	4302130.0141891.12394725.42858.404561140.0184881.34220524.64123.554497830.0133451.18871535.62737.0515905910.0159841.25792721.64264.1794500350.012610.96975133.41215.1295657580.0137781.30216133.210439.65

Based on the mean values in the last row of Table 3, it seems that NSGA-ELECTRE performs better than NRGA-ELECTRE given CPU Time, NOS, MID, and Coverage measures. There is a slight difference between the two algorithms given the spacing measure. With respect to the spread measure, it seems that the NRGA-ELECTRE performed better than the NSGA-ELECTRE. Due to high coverage of NSGA-ELECTRE on NRGA-ELECTRE, higher spread value seems probable.

19	Journal of System Management (JSM) 6(4), Winter 2020, pp. 1-25	Amir Modjtahedi
A NEV	W CREDIT RISK SYSTEM USING HYBRID ELECTRE TRI AND	NSGA-II METHODS

Figure 5 presents the convergence of NSGA-ELECTRE algorithm through plotting MID commutated over different generations and is equal to the objective function diagram by time in single-objective algorithms.



NSGA-ELECTRE Multi-Objective Convergence Diagram for the Second Dataset

In this diagram, each point reflects the MID value of the first front of its corresponding generation and shows that appropriate performance of the algorithm results in gradual decrease in diagram's inclination over successive generations. In other words, the first front of the generations reaches closer to optimal Pareto. In this study, MATLAB was used for programing the proposed metaheuristic methods, using a laptop with 3 GHz Processor and 4GB RAM.

Amir Modjtahedi

A NEW CREDIT RISK SYSTEM USING HYBRID ELECTRE TRI AND NSGA-II METHODS

Conclusion

This paper proposes a new classification approach based on outranking relations to validate credit clients. In this approach, the NSGA-II inferred all ELECTRE TRI parameters for each criterion and class. As a result, more detailed information about the measures, greater flexibility and classification optimization are achieved. In this approach, there is no need for criteria normalization. In contrast to exact methods, it can infer all parameters in large scale real problems with acceptable accuracy during a reasonable time. In addition, two metrics, i.e. the first- and second-type errors that measure the prediction error in each class were used because credit datasets are imbalanced and thus a single metric cannot reflect the classification quality. The proposed method was applied to six credit datasets and the results showed its efficiency. Currently, there is a growing interest among researchers in the field of machine learning toward preference modeling and decision-making. Similarly, MCDA researchers are greatly interested in using progresses made in machine learning. The road ahead focuses mainly on discovering new ways for combination of these two fields. The use of other conflicting classification metrics to form a many-objectives optimization problem, also generalization proposed approach to other outranking relations based methods are recommended.

Journal of System Management (J	JSM)
6(4), Winter 2020, pp. 1-25	

Amir Modjtahedi

A NEW CREDIT RISK SYSTEM USING HYBRID ELECTRE TRI AND NSGA-II METHODS

References

- Aggarwal, M. (2015). On learning of weights through preferences. Information Sciences, 321,90–102.
- Aggarwal, M., & Fallah Tehrani, A. (2019). Modelling Human Decision Behaviour with Preference Learning. INFORMS Journal on Computing, 31(2), 318–334.
- Almeida-Dias, J., J.R. Figueira, and B. Roy.(2010). Electre Tri-C: A multiple criteria sorting method based on characteristic reference actions. European Journal of Operational Research. 204(3): p. 565-580.
- Al-Obeidat, F., Belacel, N., Carretero, J.A., Mahanti, P., (2010). Differential evolution for learning the classification method PROAFTN, Knowledge-Based Systems 23 (5) 418–426.
- Al-Obeidat, F., Belacel,N., Carretero, J.A., Mahanti,P., (2011). An evolutionary framework using particle swarm optimization for classification method PROAFTN, Applied Soft Computing 11, 4971–4980
- Angilella, S., &Mazzù, S. (2015). The financing of innovative SMEs: A multicriteria credit rating model. European Journal of Operational Research, 244(2), 540–554
- Altman, EI., Saunders, A., (1998). Credit risk measurement: Developments over the last 20 years. J Bank Financ 21:1721–1742
- Belacel, N., Bhasker Raval, H., Punnenc, A., (2007). Learning multicriteria fuzzy classification method PROAFTN from data. Computers and Operations Research 34, 1885–1898.
- Cailloux, O., P. Meyer, and V. Mousseau.(2012). Eliciting ELECTRE TRI category limits for a group of decision makers. European Journal of Operational Research. 223(1): p. 133-140.
- Chuang, C., Lin, R. (2009). Constructing a reassigning credit scoring model. Expert Systems with Applications, 36,1685-1687.
- Corner, J. L., & Buchanan, J. T. (1997). Capturing decision maker preference: Experimental comparison of decision analysis and MCDM techniques. European Journal of Operational Research, 98(1), 85–97.
- De Leone, R. and V. Minnetti, The Estimation of the Parameters in Multi-Criteria Classification Problem: The Case of the Electre Tri Method, in Analysis and Modeling of Complex Data in Behavioral and Social Sciences. 2014, Springer. p. 93-101.
- Dias, L. C., & Mousseau, V. (2006). Inferring Electre's veto-related parameters from outranking examples. European Journal of Operational Research, 170(1), 172– 191.33

22

Amir Modjtahedi

A NEW CREDIT RISK SYSTEM USING HYBRID ELECTRE TRI AND NSGA-II METHODS

- Dincer, H., Hacioglu, U., Tatoglu, E., & Delen, D. (2016). A fuzzy-hybrid analytic model to assess investors' perceptions for industry selection. Decision Support Systems, 24-86
- Doumpos, M., et al., An evolutionary approach to construction of outranking models for multicriteria classification: The case of the ELECTRE TRI method. European Journal of Operational Research, 2009. 199(2): p. 496-505.
- Doumpos, M., Kosmidou, K., Baourakis, G. Zopounidis, C. (2002). Credit risk assessment using a multicriteria hierarchical discrimination approach: A comparative analysis. European Journal of Operational Reseach 138, 392–412.
- Doumpos, M., & Zopounidis, C. (2007). Model combination for credit risk assessment: A stacked generalization approach. Annals of Operations Research, 151(1), 289–306.
- Doumpos, M., Marinakis, Y., Marinaki, M., Zopounidis, C. (2009). An evolutionary approach to construction of outranking models for multi criteria classification: The case of the ELECTRE TRI method. European Journal of Operational Research, 199:496 505.
- Doumpos, M., & Zopounidis, C. (2011). A Multicriteria Outranking Modeling Approach forCredit Rating. Decision Sciences, 42(3), 721–742
- Doumpos, M., Andriosopoulos, K., Galariotis, E., Makridou, G., & Zopounidis, C. (2017).Corporate failure prediction in the European energy sector: A multicriteria approach and theeffect of country characteristics. European Journal of Operational Research, 262(1), 347–360.
- Doumpos, M., & Figueira, J. R. (2019). A multicriteria outranking approach for modeling corporate credit ratings: An application of the Electre Tri-nC method. Omega, 82, 166–180.
- Duro, J. A., Kumar Saxena, D., Deb, K., & Zhang, Q. (2014). Machine learning based decision support for many-objective optimization problems. Neurocomputing, 146, 30–47.
- Ferreira, L., Borenstein, D., Righi, M. B., & de Almeida Filho, A. T. (2018). A fuzzy hybrid integrated framework for portfolio optimization in private banking. Expert Systems with Applications, 92, 350–362.
- García, F., Guijarro, F., & Moya, I. (2010). A goal programming approach to estimating performance weights for ranking firms. Computers & Operations Research, 37(9), 1597–1609.
- Garcia-Bernabeu, A., Benito, A., Bravo, M., & Pla-Santamaria, D. (2016). Photovoltaic power plants: a multicriteria approach to investment decisions

Amir Modjtahedi

A NEW CREDIT RISK SYSTEM USING HYBRID ELECTRE TRI AND NSGA-II METHODS

and a case study in western Spain. Annals of Operations Research, 245(1–2), 163–175.

- García, V., Marqués, A. I., & Sánchez, J. S. (2019). Exploring the synergetic effects of sample types on the performance of ensembles for credit risk and corporate bankruptcy prediction. Information Fusion, 47, 88–101.
- Goletsis, Y., Papaloukas, C., Fotiadis, D., Likas, A., Michalis, L., (2004). Automated ischemic beat classification using genetic algorithms and multicriteria decision analysis. IEEE Transactions on Biomedical Engineering 51 (10), 1717–1725.
- Marqués, A.I., García, V., Sánchez, J.S. (2012). Exploring the behaviour of base classifiers in credit scoring ensembles. Expert Systems with Applications, Vol. 39, No. 11, pp. 10244-10250.
- Mousseau, V., Figueira, J., Naux, J.-P., (2001). Using assignment examples to infer weights for ELECTRE TRI method: Some experimental results. European Journal of Operational Research 130, 263–275.
- Mousseau, V., Slowinski, R., (1998). Inferring an ELECTRE-TRI model from assignment examples. Journal of Global Optimization 12 (2), 157–174.
- Mousseau, V., J. Figueira, and J.-P. Naux. (2001). Using assignment examples to infer weights for ELECTRE TRI method: Some experimental results. European Journal of Operational Research. 130(2): p. 263-275.
- Micale, R., C. La Fata, and G. La Scalia.(2019). A combined interval-valued ELECTRE TRI and TOPSIS approach for solving the storage location assignment problem. Computers & Industrial Engineering. 135: p. 199-210.
- Mousseau, V. and R. Slowinski.(2010). Inferring an ELECTRE TRI model from assignment examples. Journal of global optimization, 1998. 12(2): p. 157-174.
- Hosaka, T. (2019). Bankruptcy prediction using imaged financial ratios and convolutional neural networks. Expert Systems with Applications, 117, 287– 299.
- İç, Y. T. (2014). A TOPSIS based design of experiment approach to assess company ranking. Applied Mathematics and Computation, 227, 630–647
- Ishizaka, A., & Gordon, M. (2017). MACBETHSort: A multiple criteria decision aid procedure for sorting strategic products. Journal of the Operational Research Society, 68(1), 53–61.35
- Jacquet-Lagreze, E. (1995). An application of the UTA discriminant model for the evaluation of R&D projects. In P. M. Pardalos, Y. Siskos, & C. Zopounidis (Eds.), Advances in Multicriteria Analysis. Kluwer Academic Publishers, 203–211.

Amir Modjtahedi

A NEW CREDIT RISK SYSTEM USING HYBRID ELECTRE TRI AND NSGA-II METHODS

- Kadziński, M., T. Tervonen, and J.R. Figueira.(2015). Robust multi-criteria sorting with the outranking preference model and characteristic profiles. Omega, 55: p. 126-140.
- Kadziński, M., & Ciomek, K. (2016). Integrated framework for preference modeling and robustness analysis for outranking-based multiple criteria sorting with ELECTRE and PROMETHEE. Information Sciences, 352–353, 167–187.
- Li, H., Adeli, H., Sun, J., & Han, J.-G. (2011). Hybridizing principles of TOPSIS with casebased reasoning for business failure prediction. Computers & Operations Research, 38(2), 409–419.
- Li, H., & Sun, J. (2010). Business failure prediction using hybrid2 case-based reasoning (H2CBR). Computers & Operations Research, 37(1), 137–151.
- Lolli, F., Balugani, E., Ishizaka, A., Gamberini, R., Butturi, M. A., Marinello, S., & Rimini, B.(2019). On the elicitation of criteria weights in PROMETHEEbased ranking methods for a mobile application. Expert Systems with Applications, 120, 217–227.
- Mai, F., Tian, S., Lee, C., & Ma, L. (2019). Deep learning models for bankruptcy prediction using textual disclosures. European Journal of Operational Research, 274(2), 743–758.
- Mousavi, M. M., & Ouenniche, J. (2018). Multi-criteria ranking of corporate distress prediction models: empirical evaluation and methodological contributions. Annals of Operations Research, 271(2), 853–886.
- Mousseau, V., & Slowinski, R. (1998). Inferring an ELECTRE TRI Model from Assignment Examples. Journal of Global Optimization, 12(2), 157–174.
- Mousseau, V., Figueira, J., & Naux, J.-P. (2001). Using assignment examples to infer weights for ELECTRE TRI method: Some experimental results. European Journal of Operational Research, 130(2), 263–275.
- Rezaie, K., Ramiyani, S. S., Nazari-Shirkouhi, S., & Badizadeh, A. (2014). Evaluating performance of Iranian cement firms using an integrated fuzzy AHP–VIKOR method. Applied Mathematical Modelling, 38(21–22), 5033– 5046.
- The, A.N. and V. Mousseau.(2002). Using assignment examples to infer category limits for the ELECTRE TRI method. Journal of Multi-Criteria Decision Analysis, 11(1): p. 29-43.
- Tsolas, I. E. (2015). Firm credit risk evaluation: a series two-stage DEA modeling framework. Annals of Operations Research, 233(1), 483–500.

Amir Modjtahedi

A NEW CREDIT RISK SYSTEM USING HYBRID ELECTRE TRI AND NSGA-II METHODS

- Yurdakul M., & İç, Y. T. (2004). AHP approach in the credit evaluation of the manufacturing firms in Turkey. International Journal of Production Economics, 88(3), 269–289.
- Zekic-Susac, M., Sarlija, N., Bensic, M., (2004). Small Business Credit Scoring: A Comparison of Logistic Regression, Neural Networks, and Decision Tree Models. 26th International Conference on Information Technology Interfaces. Croatia.
- Zhang, DF., Leung, S. and Ye, ZM. (2008b). A decision tree scoring model based on genetic algorithm and K-means algorithm. In:Proceedings of the 3rd International Conference on Convergence and Hybrid Information Technology, Daejeon, Korea, pp 1043–1047.
- Zheng, J., et al.(2014). Learning criteria weights of an optimistic Electre Tri sorting rule. Computers & Operations Research, 49: p. 28-40.